

OPERATING SPECIFICATIONS

premier series shower set





Solid Brass 2-Outlets

INCLUDES

F903B-60TK F907-70 F907-24



OPERATING PRESSURE

Minimum: 15 psi Maximum: 75 psi

Above 90psi it may be necessary to install a pressure reducer

OPERATING TEMPERATURE

Maximum: 176°

FLOW CAPACITY

Hand Shower: 1.8 USGPM Shower Head: 1.8 USGPM

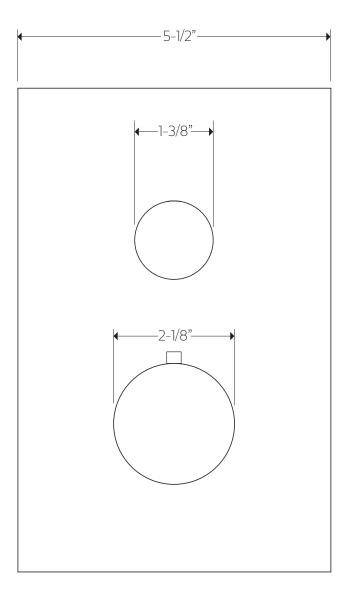
APPROVAL

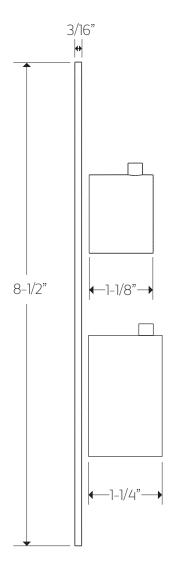




PRODUCT DIMENSIONS

premier series shower set for trim kit

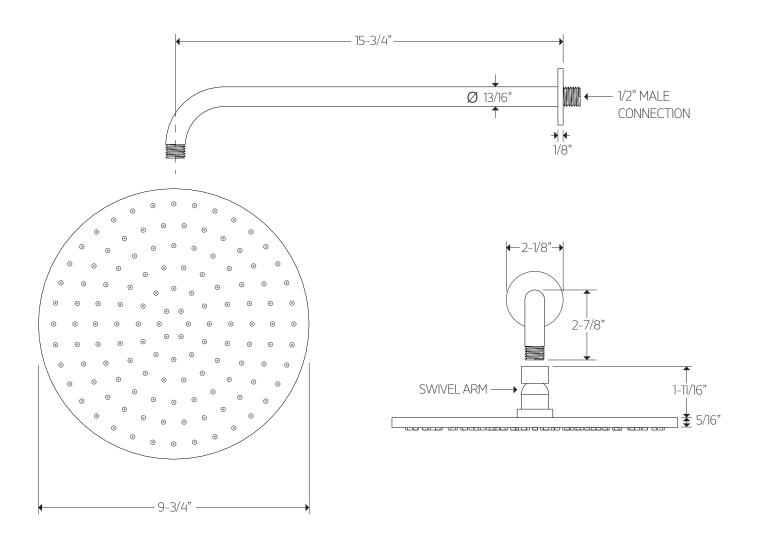






PRODUCT DIMENSIONS

premier series shower set for shower head





PRODUCT DIMENSIONS

premier series shower set for hand shower

