F903B-58TK

INSTALLATION GUIDE

thermostatic with 3-way diverter, trim kit only round

BRUSHED NICKEL(BN)



CHROME(CH)







F903B-58TK

OPERATING SPECIFICATIONS

thermostatic with 3-way diverter, trim kit only round

for associated valve | F943-V0



FEATURES

Solid Brass

MIXED WATER TEMPERATURE

Maximum: 120°F

HOT WATER SUPPLY TEMPERATURE

Maximum: 180°F Minimum: 50°F

Advisable: 150°F-160°F

Minimum difference between hot mixed temperature 50°F

OPERATING PRESSURE

Maximum: 125psi Minimum: 20psi

Recommended: 30psi- 95psi

Operating pressures (on hot and cold lines) should be kept as balanced as possible, in order to assure the maximum

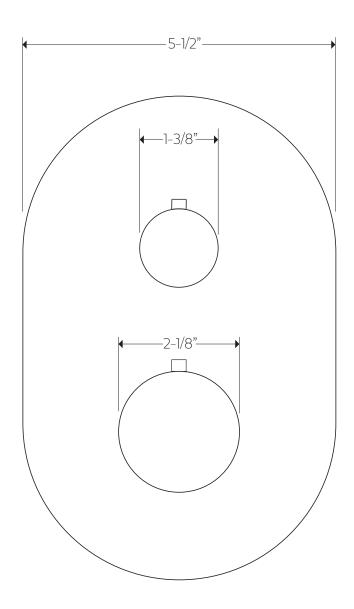
efficiency.

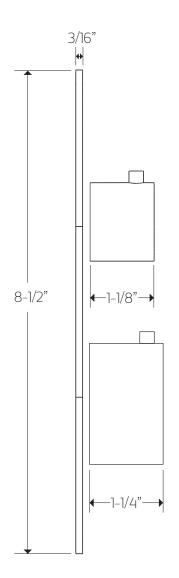


F903B-58TK

PRODUCT DIMENSIONS

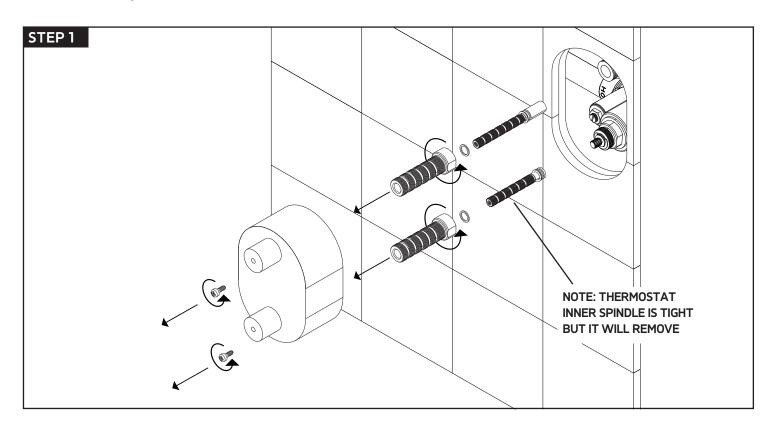
thermostatic with 3-way diverter, trim kit only round

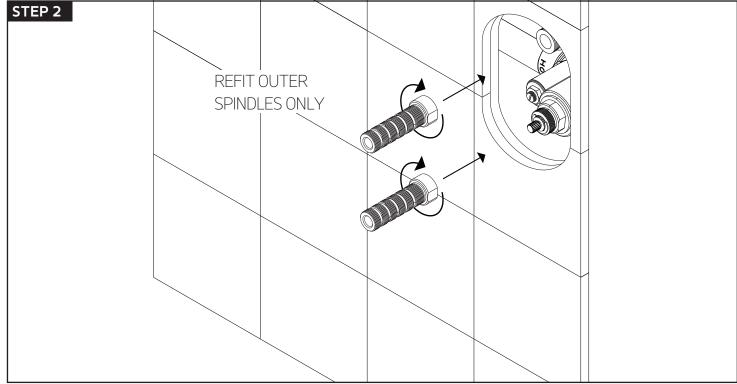




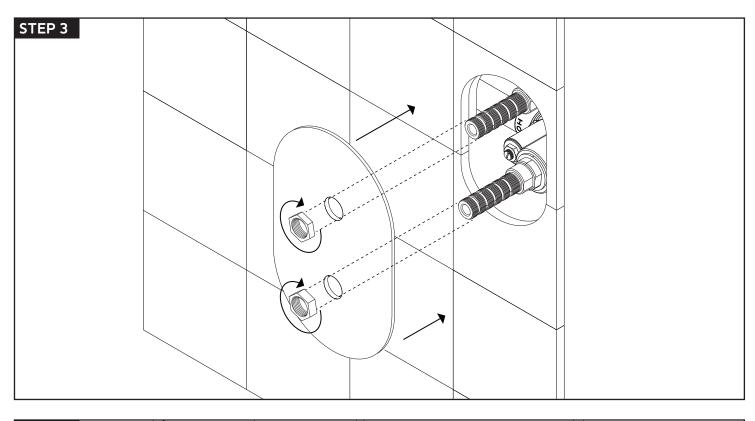
F903B-58TK

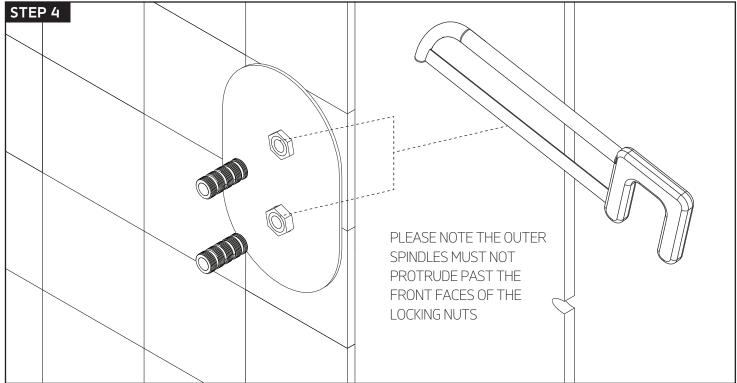
thermostatic with 3-way diverter, trim kit only round





INSTALLATION STEPS

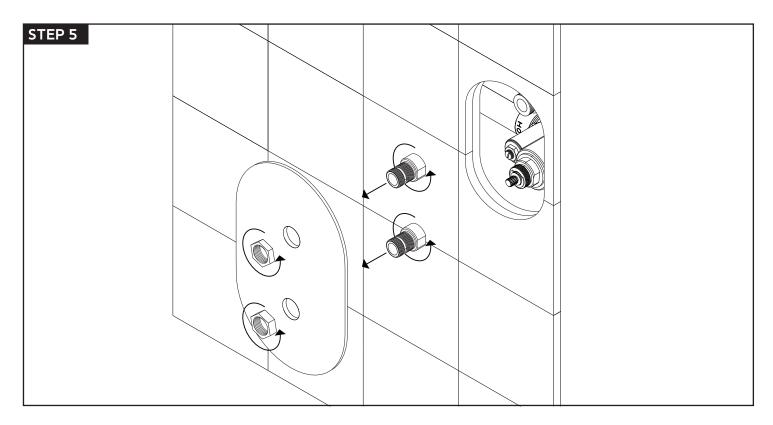


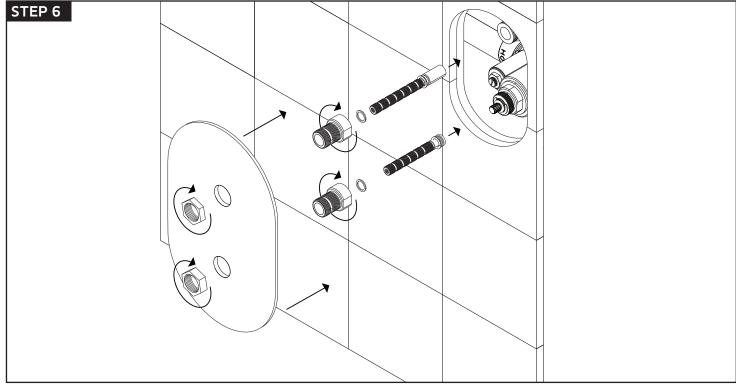


WESTOVER, INC 13305 B STREET OMAHA, NEBRASKA 68144 WWW.ARTOS.US.COM T:877.927.8679

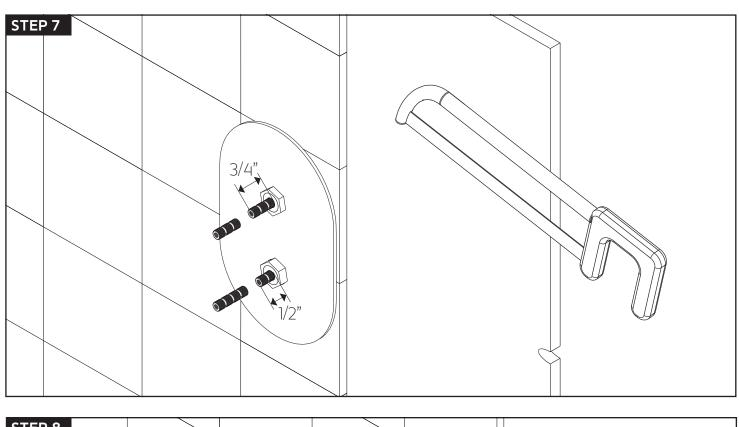
F903B-58TK

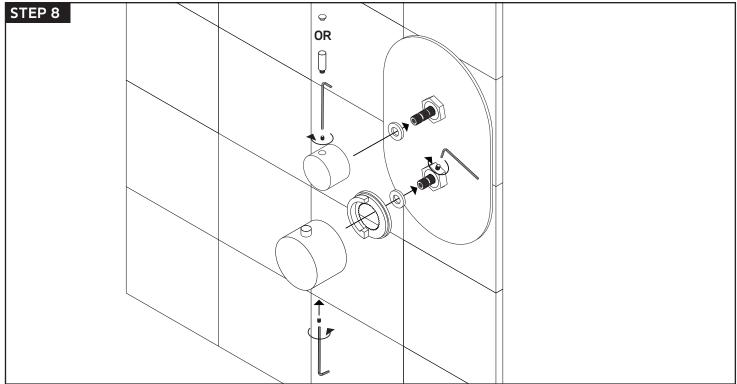
thermostatic with 3-way diverter, trim kit only round





INSTALLATION STEPS





WESTOVER, INC

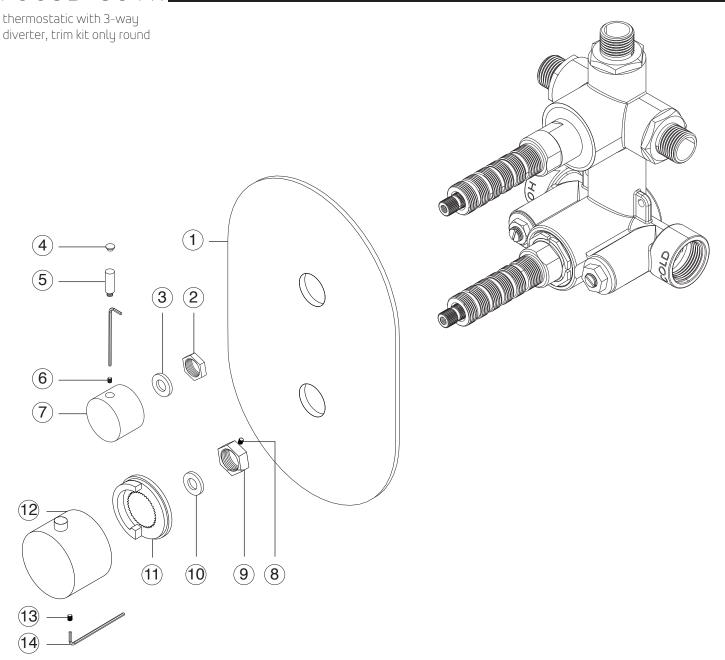
13305 B STREET OMAHA, NEBRASKA 68144

WWW.ARTOS.US.COM

T:877.927.8679

F903B-58TKI

PARTS BREAKDOWN



- (1) **ESCUTCHEON** F903B-58TK XP1
- (2) DIVERTER LOCKING NUT F903B-58TK XP2
- (3) **NYLON WASHER** F903B-58TK XP3
- (4) **HANDLE HOLE CAP** F903B-58TK XP4
- (5) **DIVERTER HANDLE LEVER** F903B-58TK XP5
- (6) **DIVERTER SET SCREW** F903B-58TK XP6
- (7) **DIVERTER HANDLE** F903B-58TK XP7

- (8) LOCKING NUT SET SCREW F903B-58TK XP8
- (9) THERMOSTAT LOCKING NUT F903B-58TK XP9
- (10) **NYLON WASHER** F903B-58TK XP10
- (11) TEMPERATURE LIMITING RING F903B-58TK XP11
- (12) THERMOSTAT HANDLE F903B-58TK XP12
- (13) THERMOSTAT SET SCREW F903B-58TK XP13
- (14) ALLEN WRENCH F903B-58TK XP14



F903B-58TK

CARE & MAINTENANCE

thermostatic with 3-way diverter, trim kit only round

For best results, keep the following in mind to retain the high quality finish of your $art.0s^*$ faucets:

- •Use a soft, dampened sponge or cloth. On no account should you use an abrasive material such as a brush, scouring pad or steel wool to clean surfaces.
- Test your cleaning agent solution on an inconspicuous area before applying to the entire faucet.
- Wipe surfaces clean and rinse completely with water immediately after applying cleaning agent.
- An ideal cleaning technique is to rinse faucet thoroughly and blot dry any water from the surface after each use.

LIMITED LIFETIME WARRANTY

Artos® Limited Lifetime Warranty

Artos® faucets have been manufactured under the highest quality and manufacturing standards. Artos® faucets are guaranteed for life against leaks and manufacturing defects for as long as the original consumer purchaser owns it. This warranty applies to installations in the US, Canada and Mexico (North America). Commercial, Industrial or business uses are warranted for a period of one year from the original date of purchase.

This warranty is non-transferable and applies exclusively to the original owner or end-user. If a defect is found during normal use, Artos® will, at its election, repair, replace or make an appropriate adjustment. Damage caused by accident, misuse, abuse, improper installation or alteration will void the warranty. This warranty does not cover replacement parts where damage is caused by normal wear and tear. Labor charges, installation or other incidental or consequential costs will not be covered.

Replacement parts that qualify for warranty repair can be obtained by contacting Artos® at 1-877-9ARTOS9 or by e-mail at info@artos.us.com. Proof of purchase (original sales receipt) from the original consumer purchaser must accompany all warranty claims. When submitting your claim in writing, please provide your name, address and telephone number.

Please register this product online at WWW.ARTOS.US.COM

Item No: F903B-58TK

Serial No: